

#### Session objectives



- Understand the benefits of using Forms to create surveys and quizzes
- Create a form/quiz using different question types
- Create a form using branching and feedback options
- Understand the different sharing and collaboration functions
- Understand how Forms integrates with Teams

4

## Resources for your learning



Activities for you to practice today
 In the course handbook
 Work at your own pace!
 Be selective



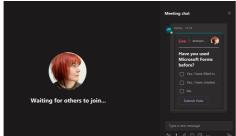
- Videos with today's topics in Molly
- Follow-up work
   Continue with exercises after the session
   Bookable Course Clinics later



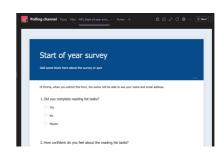


#### Forms in Teams

#### In a meeting



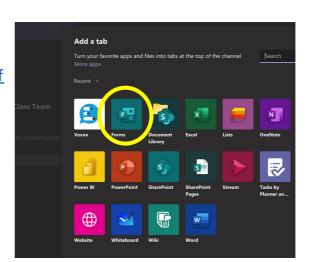
#### In a channel

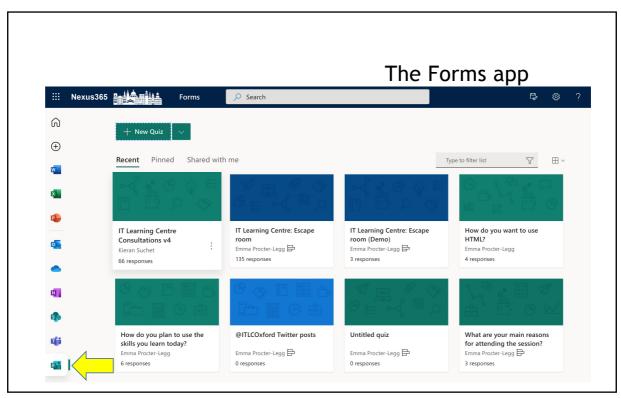


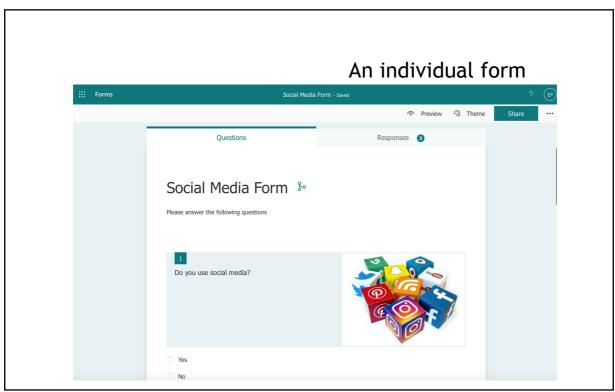
6

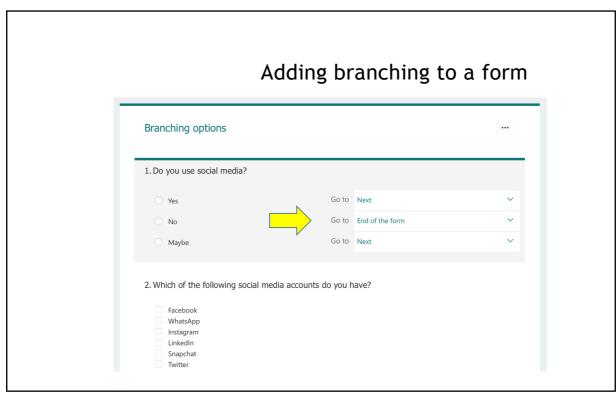
## Forms in Teams - adding the app

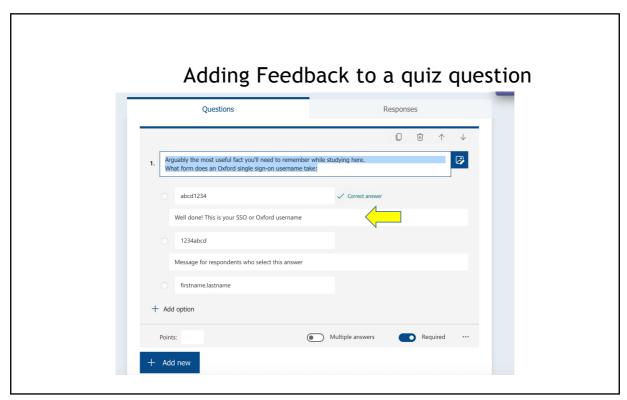
https://support.microsof t.com/en-us/office/pollattendees-during-ateams-meeting-9923b7d4-ea97-4aa2b8b8-b45fefe7d454











## Follow up links



LinkedIn Learning course:

Microsoft Forms Essential Training

Microsoft support pages:

http://support.office.com/forms

12

# Find the resources for the workshop in our IT Learning Portfolio

Download the files (and more) from the IT Learning Portfolio at <a href="https://skills.it.ox.ac.uk/">https://skills.it.ox.ac.uk/</a> it-learning-portfolio





## Next steps



#### Other courses you might like:

- Surveys: Tools and good practice
- Presentations: Adding interactivity via polling

14

